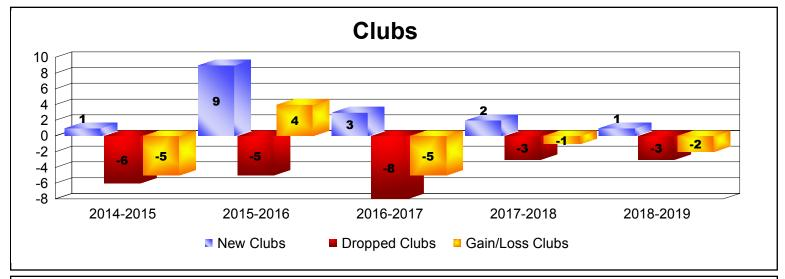
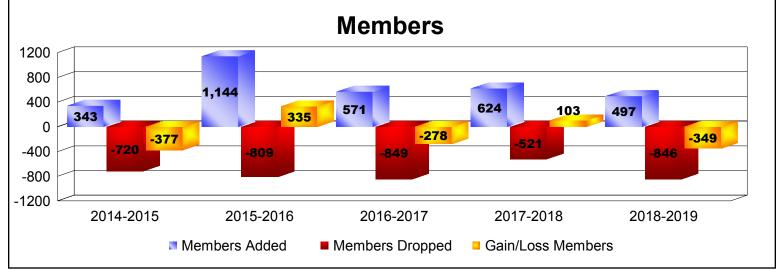
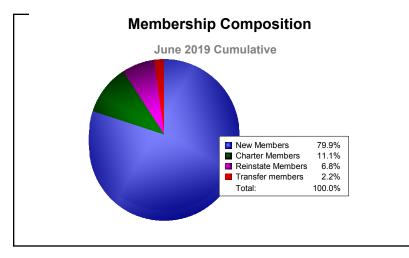
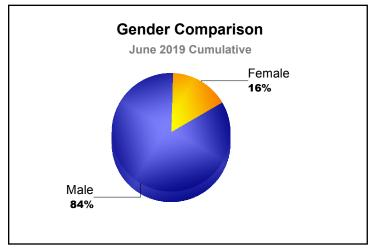
District 356 B As of June 2019 Cumulative

Year	New Clubs	Dropped Clubs	Gain/ Loss Clubs	New Members	Charter Members	Reinstate Members	Transfer Members	Total Member Added	Total Members Dropped	Gain/ Loss Members
2014-2015	1	-6	-5	292	39	11	1	343	-720	-377
2015-2016	9	-5	4	800	304	37	3	1144	-809	335
2016-2017	3	-8	-5	388	127	52	4	571	-849	-278
2017-2018	2	-3	-1	534	61	21	8	624	-521	103
2018-2019	1	-3	-2	397	55	34	11	497	-846	-349
Average	3	-5	-2	482	117	31	5	636	-749	-113









MBR0065 Page 1 of 1 10/3/2019 3:09:47PM